

GOVERNMENT OF KARNATAKA

DEPARTMENT OF HEALTH & FAMILY WELFARE

COVID-19

MEDIA BULLETIN

DATE: 24.01.2023

The first case of Corona Virus infection, which has caused a pandemic resulting in catastrophic health implications and human miseries throughout the globe, was detected in state on 08.03.2020. It was a case of international traveler returning to Bengaluru Urban.

A robust surveillance system with elaborate contingency plan is in place for limiting the spread of the disease.

In the fight against COVID-19 pandemic an effective intervention in the form of COVID vaccination has been implemented in Karnataka since January 16th 2021 as per Government of India operational guidelines.

The state is addressing the ongoing challenge of COVID 19 through the 5 pillars of Management i.e., "Test- Track- Treat- Vaccinate and Adherence to COVID Appropriate Behaviour".

1	Today's Discharges	27
2	Total Discharges	4032271
3	Today's Tests Conducted	8076
4	Total Tests Conducted	69959303
5	New Cases Reported Today (23.01.2023, 00:00 to 23:59)	29
6	Total Active Cases	165
7	Today's Deaths Reported	0
8	Total Covid Deaths	40267
9	Total Positive Cases	4072745
10	Positivity Rate for the day (23.01.2023, 00:00 to 23:59)	0.35%
11	Weekly Total Positivity Rate [#]	0.31%
12	Case Fatality Rate (CFR) for the day (23.01.2023, 00:00 to 23:59)	0.00
13	Weekly Case Fatality Rate [#]	0.00

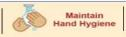
From 18-01-2023 to 24-01-2023

		CUMULATIVE						
SI. No	Intl Airport	No of Intl flights	No of passengers	Passenger tested	Result Recived	Positive Reports	Positive (Jan - 2023)	Positive since 2020
1	Bengaluru	30	5433	140	139	0	12	3610
2	Managaluru	4	601	14	10	0	0	678

	Particulars	Cumulative
Α	Total Passengers screened at Air ports	2267385
В	Total Passengers tested at Airports	70747









Source: Covvii	Portal district wise	report
	Day 738 (till 3:30 PM)	Cumulative (16.01.2021 to 24.01.2023)
Achievement of HCW 1st dose	3	766631
Achievement of HCW 2nd dose	3	767028
Achievement of HCW Precaution Dose	344	540116
Achievement of FLW 1st dose	1	946380
Achievement of FLW 2nd dose	8	949489
Achievement of FLW Precaution Dose	319	606485
Achievement of 12-14 years 1st dose	1	2324998
Achievement of 12-14 years 2nd dose	2	2150282
Achievement of 15-17 years 1st dose	74	2816129
Achievement of 15-17 years 2nd dose	108	2718034
Achievement of 18-44 years 1st dose	263	29392873
Achievement of 18-44 years 2nd dose	1445	29559411
Achievement of 44-59yrs 1st dose	30	11600566
Achievement of 44-59yrs 2nd dose	195	11773464
Achievement of above 60 years 1st dose	14	7321138
Achievement of above 60 years 2nd dose	61	7449185
Achievement of 18+ years Precaution Dose	19637	6418907
Achievement of 60+ years Precaution Dose	2213	3674536
Achievement of > 45 years 1st dose	44	18921704
Achievement of > 45 years 2nd dose	256	19222649
Total 1st dose administered	386	55168715
Total 2nd dose administered	1822	55366893
Total Precaution Doses administered	22513	11240044
Total Achievement	24721	121775652
Severe AEFIs	0	2
Serious AEFIs	0	23

LABORATORY DATA

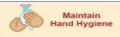
Test done details -23-01-2023									
Date	Rapid Antigen Detection Test	RT PCR & Other methods	ner Total Test						
Today	3665	4411	8076						
Cumulative Total (For 2023 till today)	77924	150831	228755						
Cumulative Total (For 2022)	3165442	9977684	13143126						
Cumulative Total (For year 2021)	6954678	35436679	42391357						
Cumulative Total (for year 2020)	3726803	10469262	14196065						
Cumulative Total (Tilldate)	13924847	56034456	69959303						

	Genome Sequencing COVID -19 Variants identified till date.											
SI.	N-ON-I	March 20	21- Dec-2021	Jan-2022	2- Oct-2022	Nove & [December -2022	Grand Total				
No.	VoC/VoI	VOC reported	% contribution	VOC reported	% contributio	VOC reported	% contribution	VOC reported	% contribution			
1	Alpha	156	3.50%	-	-	-		156	0.80%			
2	Beta	8	0.20%	-	-	-		8	0.04%			
3	Delta & its Sublineages	4027	90.70%	599	4.20%	0	0.00%	4626	23.94%			
4	Others (ETA/kappa/ pango)	184	4.10%	683	4.80%	278	37.30%	1145	5.92%			
5	Omicron of Which	66	1.50%	12852	90.90%	467	62.60%	13385	69.28%			
5a	BA 1.1.529	62	93.90.%	1808	14.00%	1	0.21%	1871	13.97%			
5b	BA1	4	6.10%	132	1.00%	0	0.00%	136	1.00%			
5c	BA2	-		9681	75.30%	223	47.70%	9904	73.90%			
5d	BA3	-	-	19	0.14%	0	0.00%	19	0.14%			
5e	BA4	•	-	102	0.79%	0	0.00%	102	0.76%			
5F	BA5	•	-	1110	8.60%	22	4.71%	1132	8.45%			
	(i) XBB					221	47.30%	221	1.65%			
	Total	4441		14134		745		19320				

^{*}Data received from SSU.









Programmatic Updates

Mental Health Counselling Data (held on 23.01.2023)

No of patients counselled	Cumulative No of patients counselled
21	2807621

1	Karnataka has operationalised State Control Room & District Control Room for real time monitoring, address COWIN portal issues, AEFI queries and media scanning.
02	"Corona Watch" Mobile AP-P- can be downloaded from https://covid19.karnataka.gov. in In this app you can see
	the spots visited by Positive Patients up to 14 days Prior to testing Positive. Also, it shows the nearest First
	Respondent Hospitals and Helpline numbers.
03	During the COVID-19 lockdown period, for assisting public on fever, cold, cough & respiratory Problems
	a unique helpline Number 14410 called "Apthamitra" has been started by Government of Karnataka. 210 lines
	have been reserved for receiving calls of COVID-19.
04	To know the Result of the Covid test using SRF ID, please followthe link-
	https://www.covidwar.karnataka.gov.in/service1

Appeal to Public: Any individual who has been in personal contact with COVID-19 infected person must remain in Home Isolation irrespective of having any symptoms or not. Also, should self-notify if symptomatic to nearest Government Hospital or free call "Aptamitra" Helpline 14410. Follow COVID appropriate behavior such as maintain personal hygiene, wear mask covering both nose and mouth, use tissue paper/handkerchief while coughing or sneezing, frequently wash hands with soap and water or use hand sanitizer, maintain social distance and avoid attending mass social gatherings etc.,

Help us to Help you ←------Stay Home, Be Safe
Let us fight COVID-19 together

All the Guidelines and Advisories are available at State Health and Family Welfare Department Website:

https://karunadu.karnataka.gov.in/hfw/kannada/Pages/covid-19.aspx

Govt. of Karnataka Official COVID-19 Information Website:

http://covid19.karnataka.gov.in

Date: 24-01-2023

COVID-19 Vaccination Program Information:

	District wise COVID-19 vaccination coverage Cumulative till 24.01.2023, 3:30 PM (Source: District wise coverage in CoWIN Portal)																				
	District	9 3	(C) (C) (C)		2023, 3: ent of 12-14		(Source ent of 15-17	Achievement of 18-44 Achievement of 45+ years Achievement					nt Achievement								
	District	Achievem	ent Health C		Achieven	ent Front Li	l No o	у	ears	ye	ars	ує	ars	Achievement	of 40+ years	of 18+ years	of 60+ years		l otal Ac	hievement	
l.No.		1st Dose	2nd Dose	Precaution Dose	1st Dose	2nd Dose	Precaution Dose	1st Dose	2nd Dose	1st Dose	2nd Dose	1st Dose	2nd Dose	1st Dose	2nd Dose	Precaution Dose	Precaution Dose	1st Dose	2nd Dose	Precaution Dose	Total Doses Administered
1	BBMP	210425	207257	98902	382040	373645	144934	297356	254258	361665	355192	5757364	5668236	2677965	2644308	804522	399880	9686815	9502896	1448238	20637949
2	Belagavi	44528	44845	38250	69153	69211	56325	188091	177662	232788	227715	2093163	2141967	1438670	1477808	394883	291177	4066393	4139208	780635	8986236
3	Mysore	40377	40874	26886	36040	36590	21637	109409	108266	135336	134856	1389024	1409046	1035478	1055835	492435	214459	2745664	2785467	755417	6286548
4	Bellary	22180	22593	20055	21523	21520	14578	126598	119997	157174	151475	1304755	1324909	749146	770464	384226	140393	2381376	2410958	559252	5351586
5	Tumkur	22970	23065	19871	20664	21965	14503	90168	81739	100673	96976	1077384	1078381	914885	927960	177642	112403	2226744	2230086	324419	4781249
6	Kalaburgi	23725	24005	14031	25976	26075	17218	120383	105082	151095	129129	1159399	1183435	658567	685773	134298	75530	2139145	2153499	241077	4533721
7	Vijayapura	16706	16990	12516	27565	27573	23862	100525	98473	118089	106921	1036499	1015697	640346	645052	241033	123062	1939730	1910706	400473	4250909
ĸ	Dakshina Kannada	50264	48856	30057	14149	14561	12241	71765	67971	96008	95101	946282	954978	707635	712599	107827	88516	1886103	1894066	238641	4018810
9	Dharwad	22160	22257	19779	18317	18850	20028	74375	64792	84028	79584	902898	908032	567528	582796	183359	93606	1669306	1676311	316772	3662389
10	Mandya	15343	15590	14141	14442	15038	13654	54427	51484	60344	59909	691619	715254	633304	653054	253153	187720	1469479	1510329	468668	3448476
11	Hassan	17500	17788	14311	18297	18898	13880	51464	49004	60606	58171	734285	741534	610335	623305	232060	185618	1492487	1508700	445869	3447056
12	Bagalkot	18111	18316	13520	26215	26182	13669	81910	71988	93032	88577	841022	836260	538098	543714	113687	87711	1598388	1585037	228587	3412012
13	Raichur	14963	15297	13418	11493	11950	12206	86775	82066	82595	81068	874055	882159	465385	475478	202886	77895	1535266	1548018	306405	3389689
14	Bangalore Urban	35048	34248	20849	28907	30716	29028	56462	50752	62366	61532	950017	930321	388625	377741	217281	65627	1521425	1485310	332785	3339520
15	Chitradurga	13632	14282	14918	30005	29675	33431	60740	54835	75407	73272	701004	706826	541251	549460	162216	133669	1422039	1428350	344234	3194623
16	Shimoga	23171	22797	13934	18197	18050	9597	58274	49861	72266	70030	735927	731004	555663	562765	148838	78143	1463498	1454507	250512	3168517
17	Bidar	13603	13864	11620	22583	22947	16920	73134	67095	87232	85272	739598	764139	487449	510273	110743	78626	1423599	1463590	217909	3105098
18	Davanagere	15958	15943	11718	15943	16327	8393	54102	53396	79823	79130	697358	705308	519614	532545	194552	102486	1382798	1402649	317149	3102596
19	Kolar	14830	15157	13812	17451	18127	19186	55059	51969	76043	72651	721615	749894	452179	470903	196548	129831	1337177	1378701	359377	3075255
20	Haveri	9738	9896	8805	9053	9505	8453	59515	59135	76739	73329	727787	729985	460338	471154	127224	77194	1343170	1353004	221676	2917850
21	Koppal	10231	10363	11131	12269	12634	12537	67181	66478	84049	82476	626476	621272	355383	366616	210946	89956	1155589	1159839	324570	2639998
72	Uttar Kannada	15452	15548	13332	11067	11394	9320	44645	44058	57304	56262	575204	578246	472854	482335	128794	95368	1176526	1187843	246814	2611183
23	Chikkaballapur	9716	9921	9054	10770	11066	8858	44788	43144	59063	58221	546828	546726	417645	425490	197242	94701	1088810	1094568	309855	2493233
24	Udupi	24295	24329	18939	7315	7576	6896	35901	35876	49362	48963	510637	506866	463466	463248	139205	146598	1090976	1086858	311638	2489472
25	Yadgir	6255	6430	6431	17768	17815	12768	63198	52338	63322	58143	529616	547813	290153	306068	182578	59620	970312	988607	261397	2220316
26	Bangalore Rural	11353	11619	10167	17599	18583	16134	39917	37790	41384	40050	513060	552777	297382	297954	150731	52028	920695	958773	229060	2108528
27	Ramanagara	9262	9592	9100	12907	13420	13452	34080	31281	40087	38895	450461	463039	357896	365704	137610	120576	904693	921931	280738	2107362
28	Chikamagalur	10132	10317	8501	7874	8248	4921	33889	33572	42414	42248	423076	435167	379086	383978	128927	75889	896471	913530	218238	2028239
29	Gadag	10370	10524	9173	8980	9233	7032	41930	38755	59185	57720	487411	480939	313455	317792	84441	61909	921331	914963	162555	1998849
30	Chamarajanagar	7992	8111	7131	7016	7222	6443	30428	28833	32327	31756	427969	419834	351591	357670	113600	92821	857323	853426	219995	1930744
31	Kodagu	6341	6354	5764	4802	4893	4381	18509	18332	24323	23410	221080	229367	180332	182807	65420	41524	455387	465163	117089	1037639
		1	- 0.00 A.		200.000.00		32327	5000000	(Alexandria)			100.000		2000000	3703/AU	707.757.75		(ettable)	10.00000000	1205110-034	- (E) (C) ((A) (A) (A) (A) (A) (A) (A) (A) (A) (
	Total	766631	767028	540116	946380	949489	606485	2324998	2150282	2816129	2718034	29392873	29559411	18921704	19222649	6418907	3674536	55168715	55366893	11240044	121775652



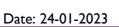








	Districtwise Abstract of COVID-19									
SI. No	District Name	Today's Positives	· · · · ·		Total Discharges	Total Active Cases	Today's Reported Covid Deaths	Total Covid Deaths	Death due to Non-Covid reasons	
1	Bagalakote	0	41209	0	40840	0	0	369	0	
2	Ballari	0	117395	0	115605	1	0	1787	2	
3	Belagavi	0	101831	0	100823	0	0	1006	2	
4	Bengaluru Rural	0	80383	0	79466	5	0	912	0	
5	Bengaluru urban	29	1877340	18	1860214	135	0	16990	1	
6	Bidar	0	30056	0	29631	1	0	420	4	
7	Chamarajanagara	0	44381	0	43841	1	0	528	11	
8	Chikkaballapura	0	56175	0	55710	2	0	462	1	
9	Chikkamagaluru	0	58084	0	57676	1	0	407	0	
10	Chitradurga	0	46601	0	46359	0	0	242	0	
11	Dakshina Kannada	0	137195	0	135332	1	0	1852	10	
12	Davanagere	e 0 58178 0		0	57550 0		0	628	0	
13	Dharwada	0	86394	0	84977	1	0	1409	7	
14	Gadag	0	30698	0	30359	0	0	339	0	
15	Hassana	0	145831	0	144517	3	0	1309	2	
16	Haveri	0	27228	0	26554	0	0	674	0	
17	Kalaburagi	0	77653	0	76762	0	0	891	0	
18	Kodagu	0	50868	0	50510	3	0	354	1	
19	Kolara	0	64216	5	63548	1	0	667	0	
20	Koppala	0	41590	0	41044	1	0	545	0	
21	Mandya	0	102453	0	101740	1	0	712	0	
22	Mysuru	0	233994	1	231419	2	0	2573	0	
23	Raichuru	0	46326	0	45956	1	0	369	0	
24	Ramanagara	0	31326	2	30977	0	0	349	0	
25	Shivamogga	0	84670	0	83521	3	0	1145	1	
26	Tumakuru	0	160877	1	159654	0	0	1223	0	
27	Udupi	0	96457	0	95906	1	0	550	0	
28	Uttara Kannada	0	72042	0	71223	0	0	819	0	
29	Vijayapura	0	41233	0	40710	1	0	522	0	
30	Yadagiri	0	30025	0	29814	0	0	211	0	
31	Others*	0	36	0	33	0	0	3	0	
	Total	29	4072745	27	4032271	165	0	40267	42	













Annexure – I

	Today's Discharges										
Sl.No	District Name	Total	Patient Number*								
1	Bagalakote	0	0								
2	Ballari	0	0								
3	Belagavi	0	0								
4	Bengaluru Rural	0	0								
5	Bengaluru Urban	18	4128945 4128950 4128951 4128954 4128967 4128979 4128986 4128991 4128992 4128993 4128995 4128971 4128972 4128975 4128980 4128981 4128982 4129069								
6	Bidar	0	0								
7	Chamarajanagara	0	0								
8	Chikkaballapura	0	0								
9	Chikkamagaluru	0	0								
10	Chitradurga	0	0								
11	DakshinaKannada	0	0								
12	Davanagere	0	0								
13	Dharwada	0	0								
14	Gadag	0	0								
15	Hassana	0	0								
16	Haveri	0	0								
17	Kalaburagi	0	0								
18	Kodagu	0	0								
19	Kolara	5	4129002 4129013 4129014 4129015 4129017								
20	Koppala	0	0								
21	Mandya	0	0								
22	Mysuru	1	4128989								
23	Raichuru	0	0								
24	Ramanagara	2	4129033 4129035								
25	Shivamogga	0	0								
26	Tumakuru	1	4128983								
27	Udupi	0	0								
28	Uttara Kannada	0	0								
29	Vijayapura	0	0								
30	Yadagiri	0	0								
	Total	27									

^{*} Patient numbers are State P Code

Annexure – 2

No COVID-19 Death reported today.

